


Instructions:

Color and cut out along the dotted line. Have an adult cut out the holes for the finger puppet. Slot the stand into the sign so it can stand up. Now you are ready to help build stuff!





Can you help Rosie find ...

Horn	🗾 laptop
pylon	() paper roll
i donut	truck
ent ant	□ △○ blocks

elephant	
desk lam	
flower	** •
chair	

k lamp

watermelon

囵 drink

5

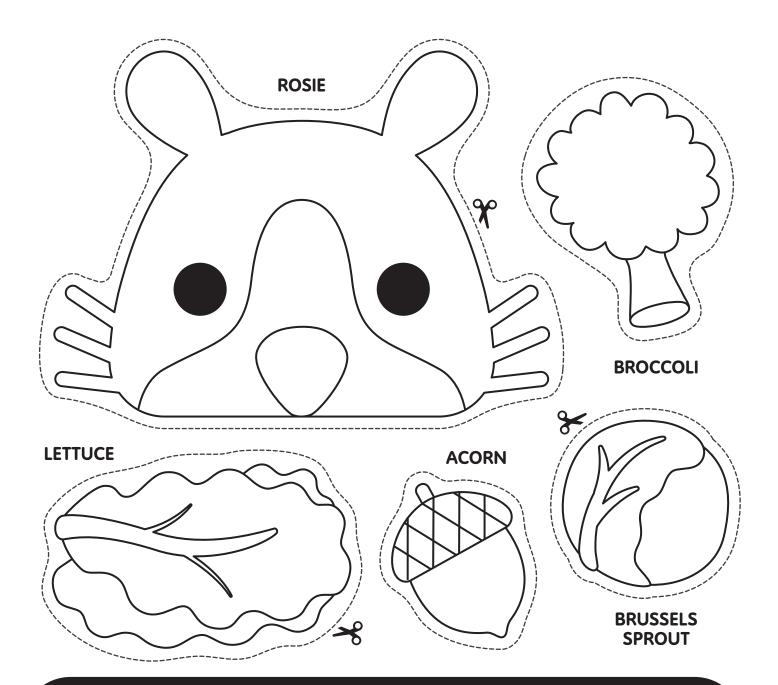
trolley ┛

🖄 paper










Instructions



1. Color and cut Print out the activity and color it in. Cut out the face and food pieces along the dotted line.

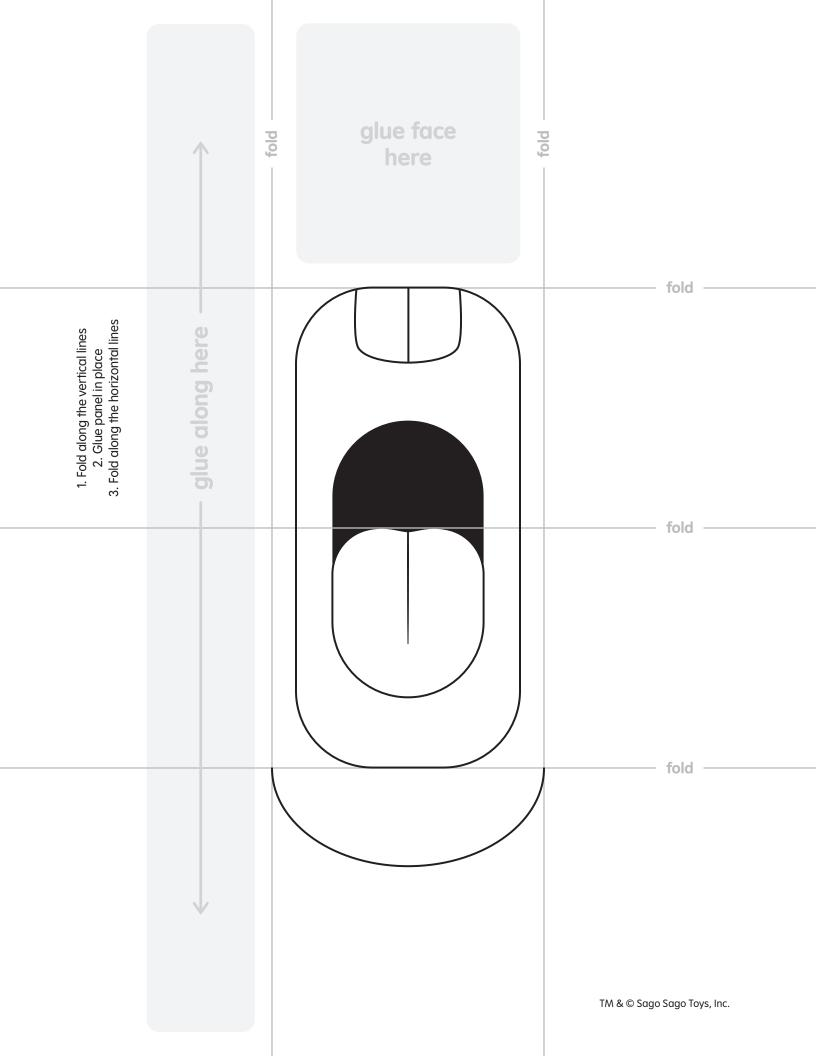


2. Assemble puppet Fold the sheet along the vertical lines and glue in place. Alternate the folds along the horizontal lines. Glue the face on top.







3. Get chompin' Slide your hand into the puppet, and you are now ready to chat and chomp on some of Rosie's favorite snacks!



What's Rosie picking up with the crane?









TM & © Sago Sago Toys, Inc.