SAGO mini

Farmers Market

Supplies you'll need








crayons


scissors

glue

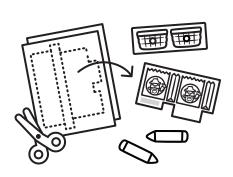


What do you call a grumpy apple?

A crab apple.

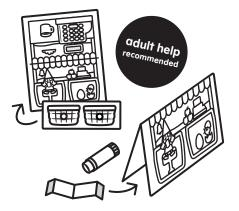


Instructions



1. Color, cut and fold

Print out the activity and color it in. Cut out all the pieces along the dotted line, and fold along the gray line.



2. Assemble the market

Glue the basket pocket onto the sheet; ensure there are two openings. Fold the sheet, then glue the base pieces inside to make a sturdy base.



3. Open up shop!

Glue together the grocery bag. Fill the baskets with produce, and role play being the farmer and the customer.



Scan the QR code or visit sagomini.com to discover more printables!

