


Tissue Box Dragon Feet


Supplies you'll need

crayons

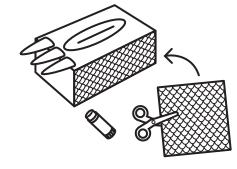
tissue box (x2) scissors glue



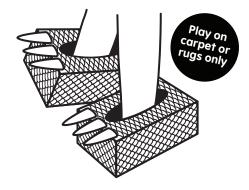
Instructions



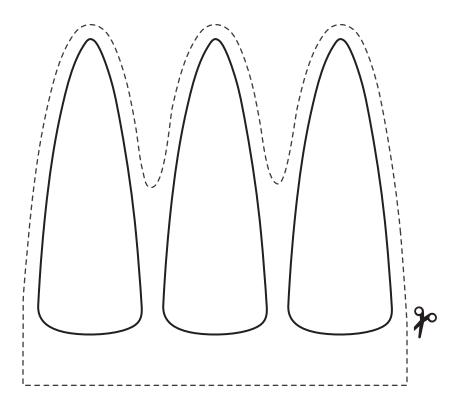
1. Print, color, and cut Print out the activity and color it in. Cut out the dragon claws and scales along the dotted lines.

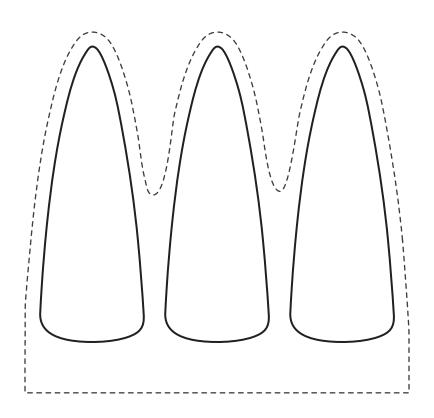


2. Assemble dragon feet Glue the claws on one end of each tissue box. Glue the sheets of scales onto the top and sides of the box and trim to fit.



3. Stomp and play! Put a foot into each tissue box, and start stomping around like a dragon! TIP: Can be slippery on hard floors. Stick to carpets and soft surfaces for safety!





SCALES

