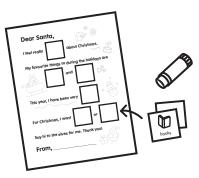



Instructions



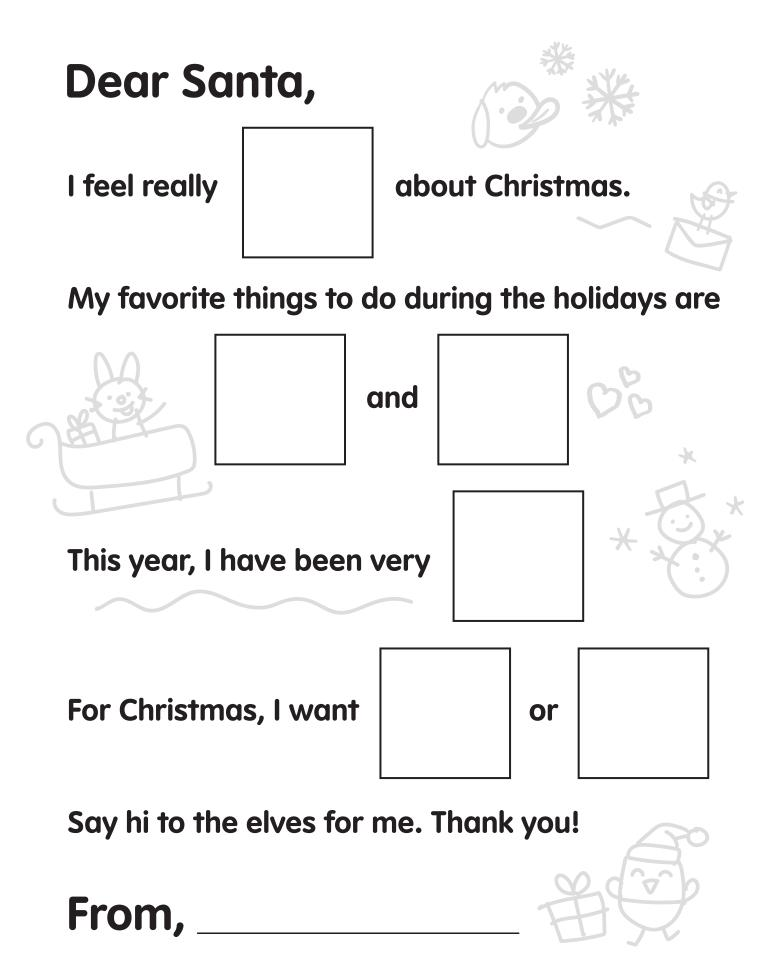
1. Color, cut and fold Print out the activity and color it in. Cut out all the pieces along the dotted lines.



2. Fill out the letter Choose the squares to add to the letter. Glue them on the indicated boxes to fill in the sentences. Remember to write your name!



3. Draw a picture Add a picture just for Santa to make your letter extra special. Put both pages into an envelope and you're all set!





TM & $\ensuremath{\mathbb{C}}$ Sago Sago Toys, Inc.

